# ALASKA HOUSE BILL 22, SENATE BILL 35, SENATE BILL 11, & SENATE BILL 88 COSTS AND RISKS OF PROPOSED PUBLIC RETIREMENT PLAN CHANGES

Prepared by:

**Pension Integrity Project at Reason Foundation** 

In partnership with

#### **Alaska Policy Forum**

April 2023





# About the Pension Integrity Project

We offer pro-bono technical assistance to public officials to help them design and implement pension reforms that improve plan solvency and promote retirement security, including:

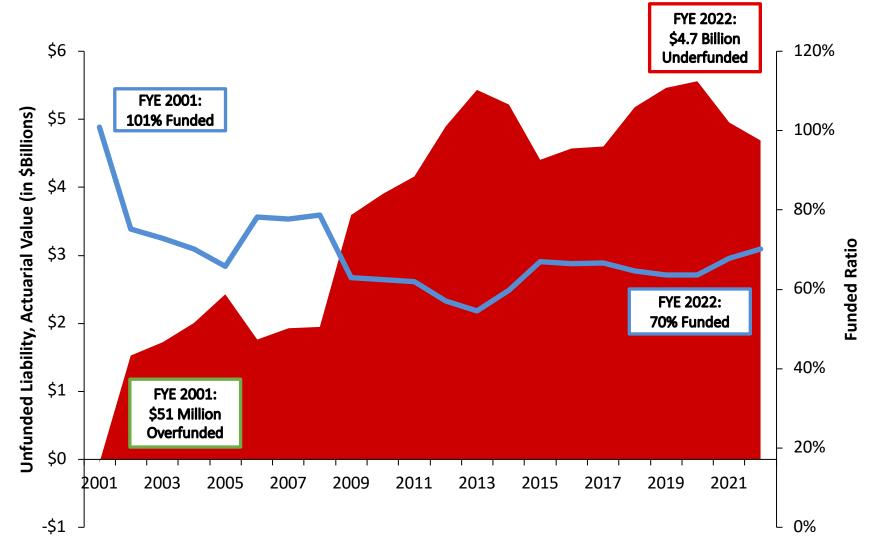
- Customized analysis of pension system design, trends
- Independent actuarial modeling of reform scenarios
- Consultation and modeling around *custom policy designs*
- Latest pension reform research and case studies
- Peer-to-peer mentoring from state and local officials who have successfully enacted pension reforms
- Assistance with *stakeholder outreach*, engagement and relationship management
- Design and execution of *public education programs* and media campaigns

# Policy Objectives

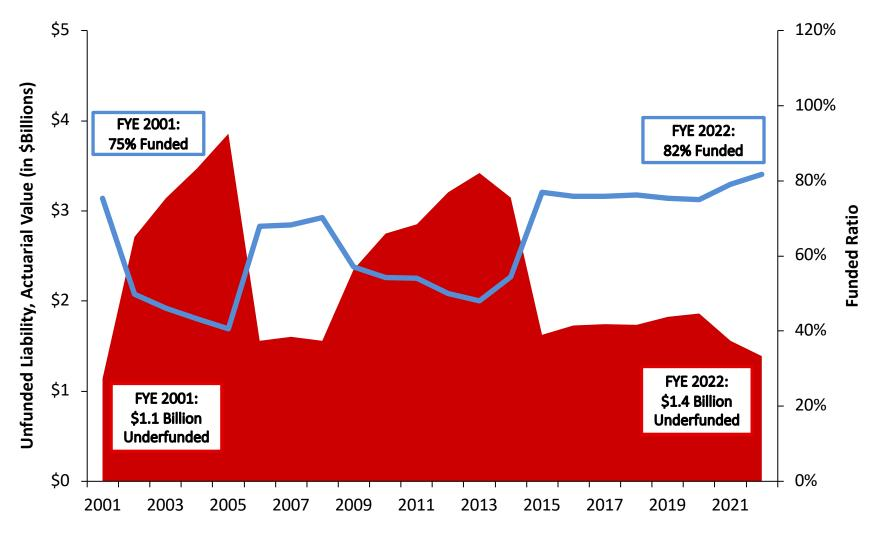
- Keeping Promises: Ensure the ability to pay 100% of the benefits earned and accrued by active workers and retirees
- Retirement Security: Provide retirement security for all current and future employees
- Predictability: Stabilize contribution rates for the long-term
- Risk Reduction: Reduce pension system exposure to financial risk and market volatility
- Affordability: Reduce long-term costs for employers/taxpayers and employees
- Attractive Benefits: Ensure the ability to recruit 21st Century employees
- Good Governance: Adopt best practices for board organization, investment management, and financial reporting

# CHALLENGES FACING PERS & TRS

A History of PERS Funding (2001-2022)

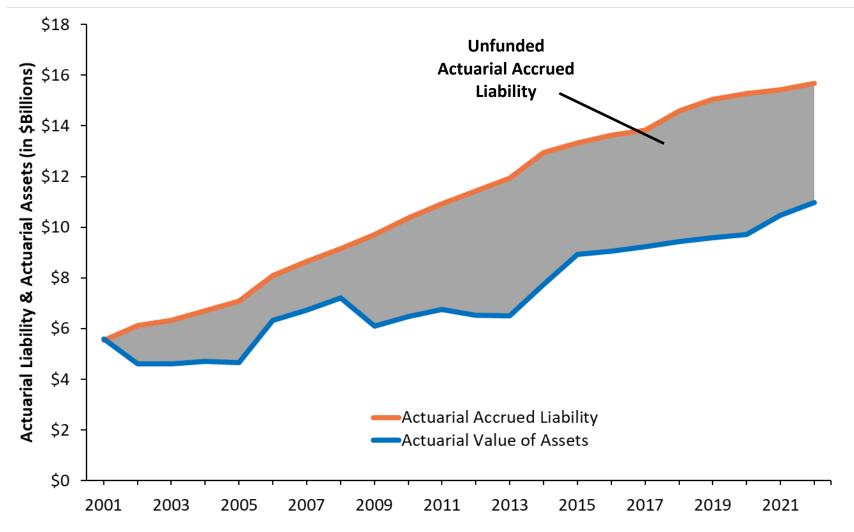


Source: Pension Integrity Project analysis of actuarial value of assets and actuarial accrued liability found in PERS valuation reports and ACFRs. 2022 figures estimated using reported losses of -4%.



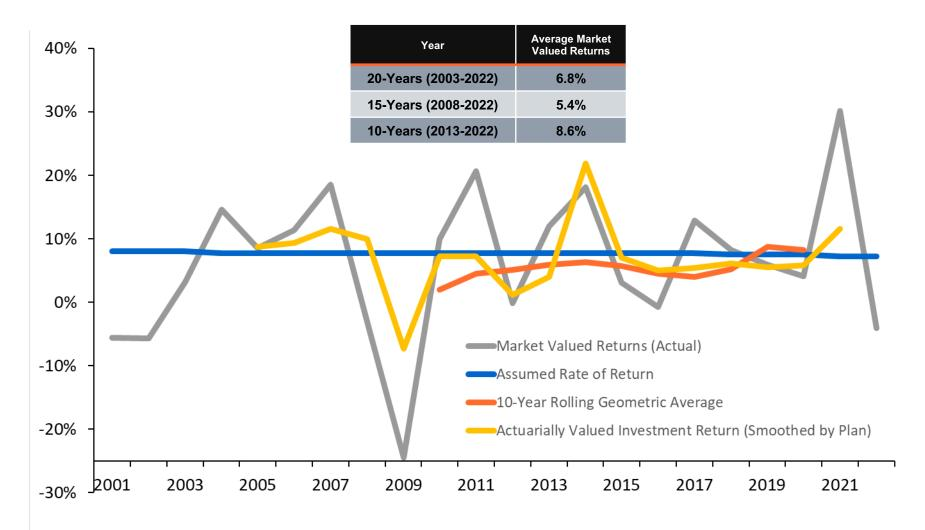
Source: Pension Integrity Project analysis of actuarial value of assets and actuarial accrued liability found in TRS valuation reports and ACFRs. 2022 figures estimated using reported losses of -4%.

#### PERS Liabilities are Growing Faster than Assets



Source: Pension Integrity Project analysis of actuarial value of assets and actuarial accrued liability found in PERS valuation reports and ACFRs.

### PERS Investment Return History, 2001-2022



## Probability Analysis: Measuring the Likelihood of Alaska Plans Achieving Various Rates of Return

Probability of PERS & TRS Achieving A Given Return Based On:								
Possible Rates	Plan Assumptions & Experience		Short-Term Market Forecast			Long-Term Market Forecast		
of Return	Based on PERS & TRS Assumptions	PERS & TRS Historical Returns	Research Affiliates 10-Year Forecast	JP Morgan 10-15 Year Forecast	BNY Mellon 10-Year Forecast	Horizon 10- Year Market Forecast	BlackRock 20-Year Forecast	Horizon 20-Year Market Forecast
8.0%	40%	19%	8%	11%	17%	26%	52%	35%
7.5%	47%	26%	11%	15%	22%	32%	59%	42%
7.25%	51%	29%	13%	18%	25%	36%	62%	46%
7.0%	54%	32%	15%	21%	28%	39%	65%	49%
6.5%	61%	39%	20%	28%	35%	46%	71%	56%
6.0%	68%	47%	26%	35%	42%	53%	76%	64%
5.0%	79%	62%	40%	52%	58%	67%	86%	75%

Source: Pension Integrity Project Monte Carlo model based on PERS & TRS asset allocation and reported expected returns by asset class. Forecasts of returns by asset class generally by BNYM, JPMC, BlackRock, Research Affiliates, and Horizon Actuarial Services were matched to the specific asset class of PERS & TRS. Probability estimates are approximate as they are based on the aggregated return by asset class. For complete methodology contact Reason Foundation.

# Probability Analysis: Measuring the Likelihood of Alaska Plans Achieving Various Rates of Return

#### **PERS & TRS Assumptions & Experience**

- A probability analysis of PERS & TRS historical returns over the past 21 years (2001-2022) indicates only a small chance (29%) of hitting the plan's 7.25% assumed return in 2023+ period.
- PERS & TRS actuaries calculate a 51% chance of achieving their investment return target each year.

#### **Short-Term Market Forecast**

- Returns over the short to medium term can have significant negative effects on funding outcomes for mature pension plans with large negative cash flows like PERS & TRS.
- Analysis of capital market assumptions publicly reported by leading financial firms (BNY Mellon, JPMorgan, and Research Affiliates) suggests that over a 10-15 year period, PERS & TRS returns are likely to fall short of assumptions.

#### **Long-Term Market Forecast**

- Longer-term projections typically assume PERS & TRS investment returns will revert back to historical averages.
  - The "reversion to mean" assumption should be viewed with caution given historical changes in interest rates and a variety of other market conditions that increase uncertainty over longer projection periods, relative to shorter ones.
- Forecasts showing long-term returns near 8% being likely also show a significant chance that the actual longterm average return will fall far shorter than expected.
  - For example, according to BlackRock's 20-year forecast the probability of achieving an average return of 7.25% or higher is about 62%, but the probability of earning a rate of return below 5% is about 14%.

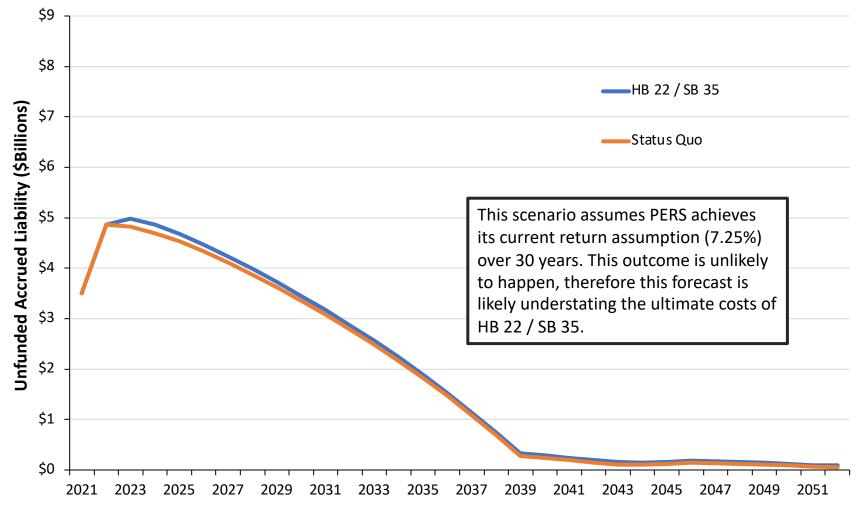
- Problem #1: Poor Plan Design
- **Problem #2:** Minimal Actuarial Scrutiny
  - Pension Integrity Project modeling of PERS and TRS through a standard stress scenario shows clear costs and added funding challenges that HB22 / SB35 / SB11 / SB88 may heap on the state
- Problem #3: Pension Cost Increases Coming
- Problem #4: Pension Swap Won't Solve Retention Issues

# RISK ANALYSIS OF SENATE BILL 35 / HOUSE BILL 22

How would reopening the pension for public safety workers impact state debt and budgets?

# Proponents Will Suggest Little to No Impact on Debt

Pension Debt Forecast : No Stress

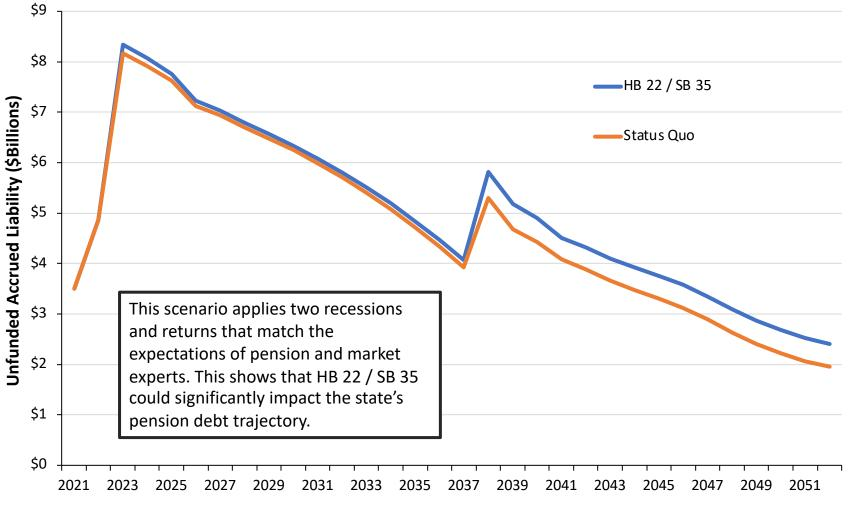


Source: Pension Integrity Project actuarial forecast of Alaska PERS unfunded liabilities using market value of assets.

Scenario assumes fund achieves a constant 7.25%.

### A More Likely Scenario Reveals True Debt Impact

Pension Debt Forecast : Stress Return Scenario Applied



Source: Pension Integrity Project actuarial forecast of Alaska PERS unfunded liabilities using market value of assets.

scenario applies recession returns in 2023-26 and 2038-41 and 6% returns in all other years.

## Long-term Cost Impact of HB 22 / SB 35

#### **No Stress**

	Status Quo	HB 22 / SB 35
Total Employer Contribution: Alaska PERS (2023-52)	\$13.3 billion	\$13.3 billion
Unfunded Liability: Alaska PERS (2052)	\$0.1 billion	\$0.1 billion
All-in Cost to Employers	\$13.4 billion	\$13.4 billion

#### **Standard Stress Applied**

	Status Quo	HB 22 / SB 35
Total Employer Contribution: Alaska PERS (2023-52)		\$20.8 billion
Unfunded Liability: Alaska PERS (2052)		\$2.4 billion
All-in Cost to Employers	\$22.4 billion	\$23.2 billion

Source: Pension Integrity Project 30-year actuarial forecast of Alaska PERS.

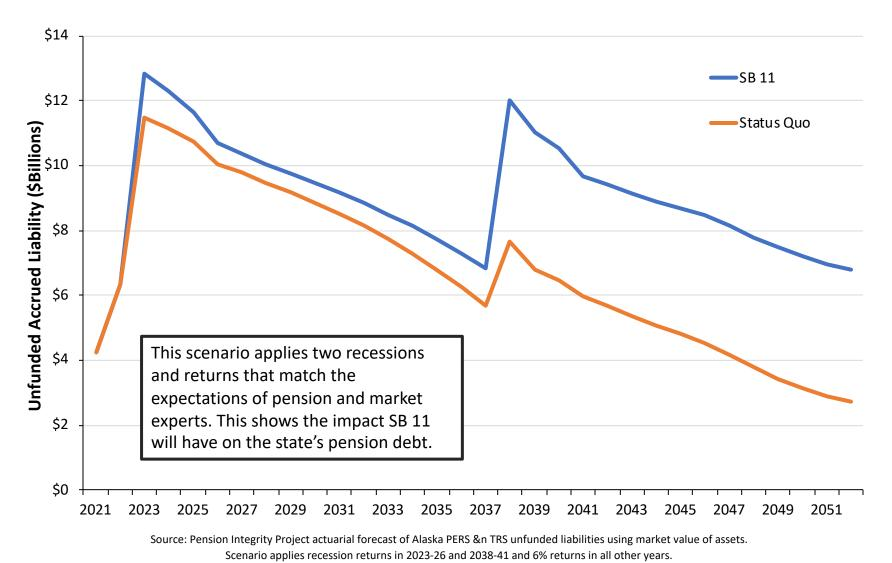
Stress scenario applies recession returns in 2023-26 and 2038-41 and 6% returns in all other years. Values are adjusted for inflation.

# RISK ANALYSIS OF SENATE BILL I I

How would reopening the pension for all public workers impact state debt and budgets?

## Impact of SB 11 on Alaska Pension Debt

Pension Debt Forecast : Stress Return Scenario Applied



## Long-term Cost Impact of SB 11

#### **No Stress**

	Status Quo	SB 11
Total Employer Contribution: Alaska PERS & TRS (2023-52)	\$17.7 billion	\$19.8 billion
Unfunded Liability: Alaska PERS & TRS (2052)	\$0.0 billion	\$0.5 billion
All-in Cost to Employers	\$17.7 billion	\$20.3 billion

#### **Standard Stress Applied**

	Status Quo	SB 11
Total Employer Contribution: Alaska PERS & TRS (2023-52)		\$33.6 billion
Unfunded Liability: Alaska PERS & TRS (2052)	\$2.7 billion	\$6.8 billion
All-in Cost to Employers	\$31.2 billion	\$40.4 billion

Source: Pension Integrity Project 30-year actuarial forecast of Alaska PERS & TRS.

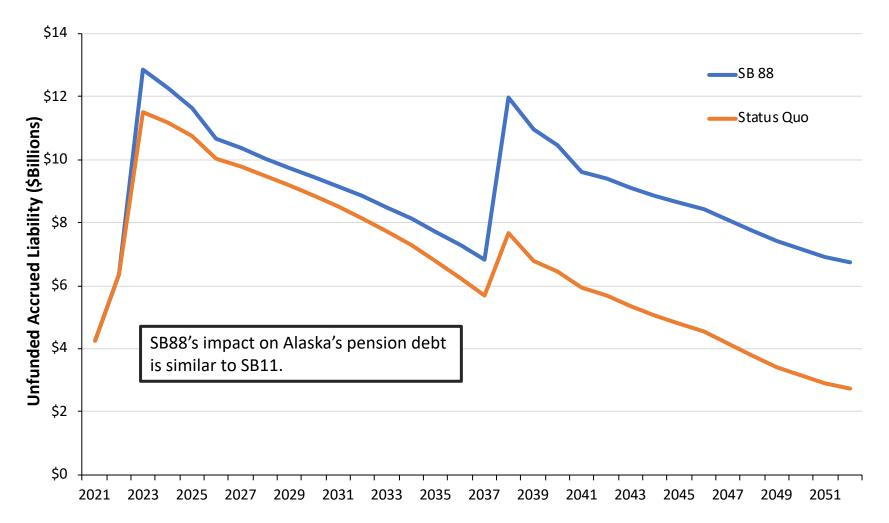
Stress scenario applies recession returns in 2023-26 and 2038-41 and 6% returns in all other years. Values are adjusted for inflation.

# RISK ANALYSIS OF SENATE BILL 88

How would reopening the pension for all public workers (with minor cost-saving measures) impact state debt and budgets?

### Impact of SB 88 on Alaska Pension Debt

Pension Debt Forecast : Stress Return Scenario Applied



Source: Pension Integrity Project actuarial forecast of Alaska PERS &n TRS unfunded liabilities using market value of assets.

Scenario applies recession returns in 2023-26 and 2038-41 and 6% returns in all other years.

## Long-term Cost Impact of SB 88

#### **No Stress**

	Status Quo	SB 88
Total Employer Contribution: Alaska PERS & TRS (2023-52)	\$17.7 billion	\$19.3 billion
Unfunded Liability: Alaska PERS & TRS (2052)	\$0.0 billion	\$0.5 billion
All-in Cost to Employers	\$17.7 billion	\$19.8 billion

#### **Standard Stress Applied**

	Status Quo	SB 88
Total Employer Contribution: Alaska PERS & TRS (2023-52)	\$28.5 billion	\$33.1 billion
Unfunded Liability: Alaska PERS & TRS (2052)	\$2.7 billion	\$6.7 billion
All-in Cost to Employers	\$31.2 billion	\$39.8 billion

Source: Pension Integrity Project 30-year actuarial forecast of Alaska PERS & TRS.

Stress scenario applies recession returns in 2023-26 and 2038-41 and 6% returns in all other years. Values are adjusted for inflation.

# Main Takeaways

- Under a realistic return scenario:
  - HB 22 / SB 35 could cost the state an additional \$800 million.
  - SB 11 could cost the state an additional \$9.2 billion (PERS & TRS combined).
  - Despite cost-saving measures, SB 88 could still cost the state \$8.6 billion.
- Pensions are not the solution to Alaska's recruitment and retention challenges:
  - Recent polling of young public workers ranks retirement benefits well below other factors like compensation and quality of life offerings.
- DC Rates for public safety could be improved.
- Granting all employees access to the SBS-AP would make Alaska's retirement plans some of the best in the country.
- The current DC plan greatly benefits members who do not work a full career with the same employer.
  - There is a tradeoff here between making sure all Alaskans are best prepared for retirement and the "golden handcuff" of a DB pension.
- These proposals do not include sufficient risk-reducing policies to protect Alaska from runaway costs:
  - Minimal cost sharing
  - Not aligned with market expectations
  - No improvements to amortization policies